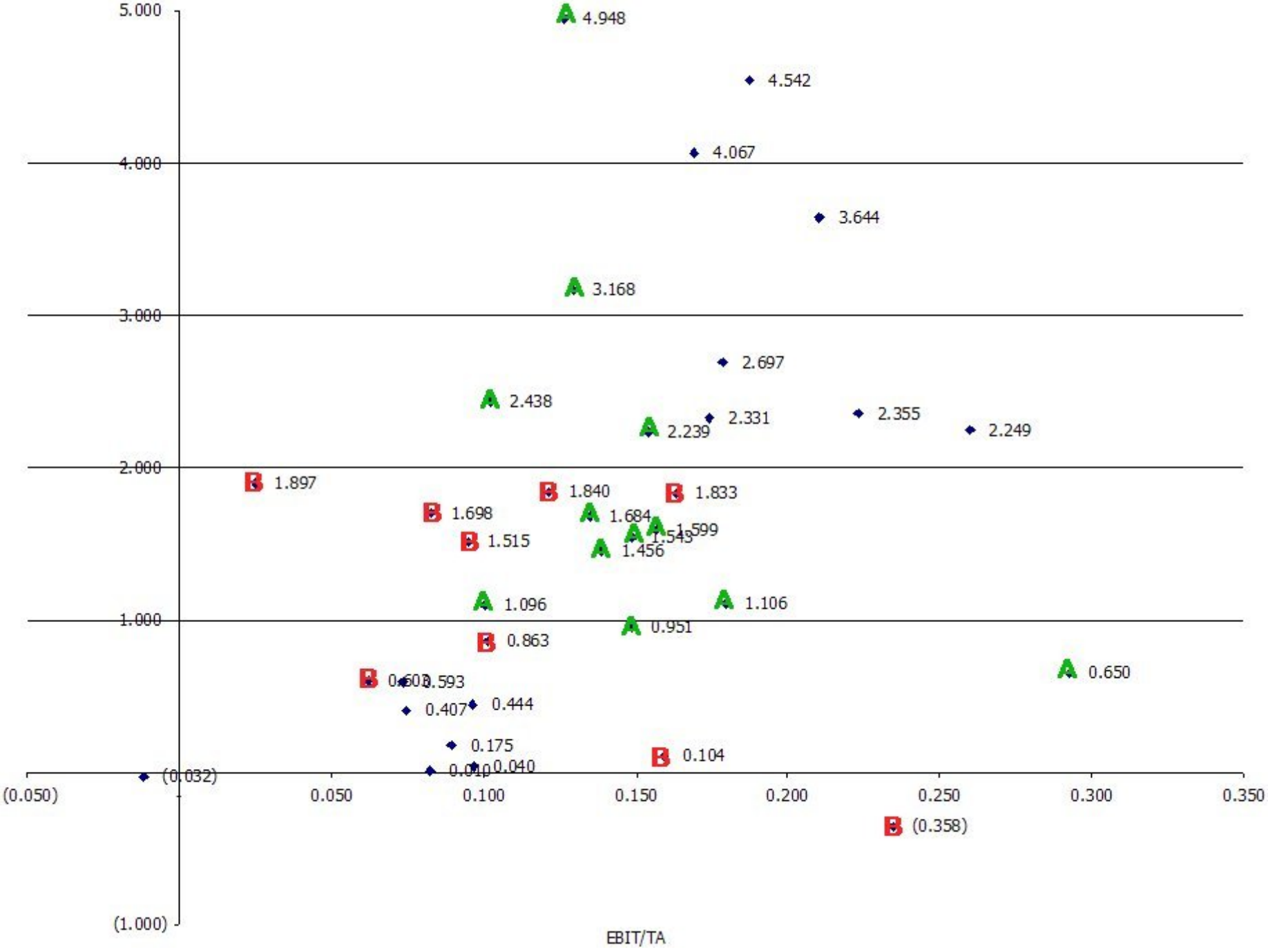
5.000
4.000
3.000
2.000
1.000
(1.000)
(0.050)
0.050
0.100
0.150
0.200
0.250
0.300
0.350
EBIT/TA
4.948
4.542
4.067
3.644
3.168
2.697
2.438
2.331
2.355
2.239
2.249
1.897
1.840
1.833
1.698
1.684
1.599
1.515
1.543
1.456
1.096
1.106
0.951
0.863
0.650
0.603
0.593
0.407
0.444
0.175
0.104
0.040
(0.032)
(0.358)

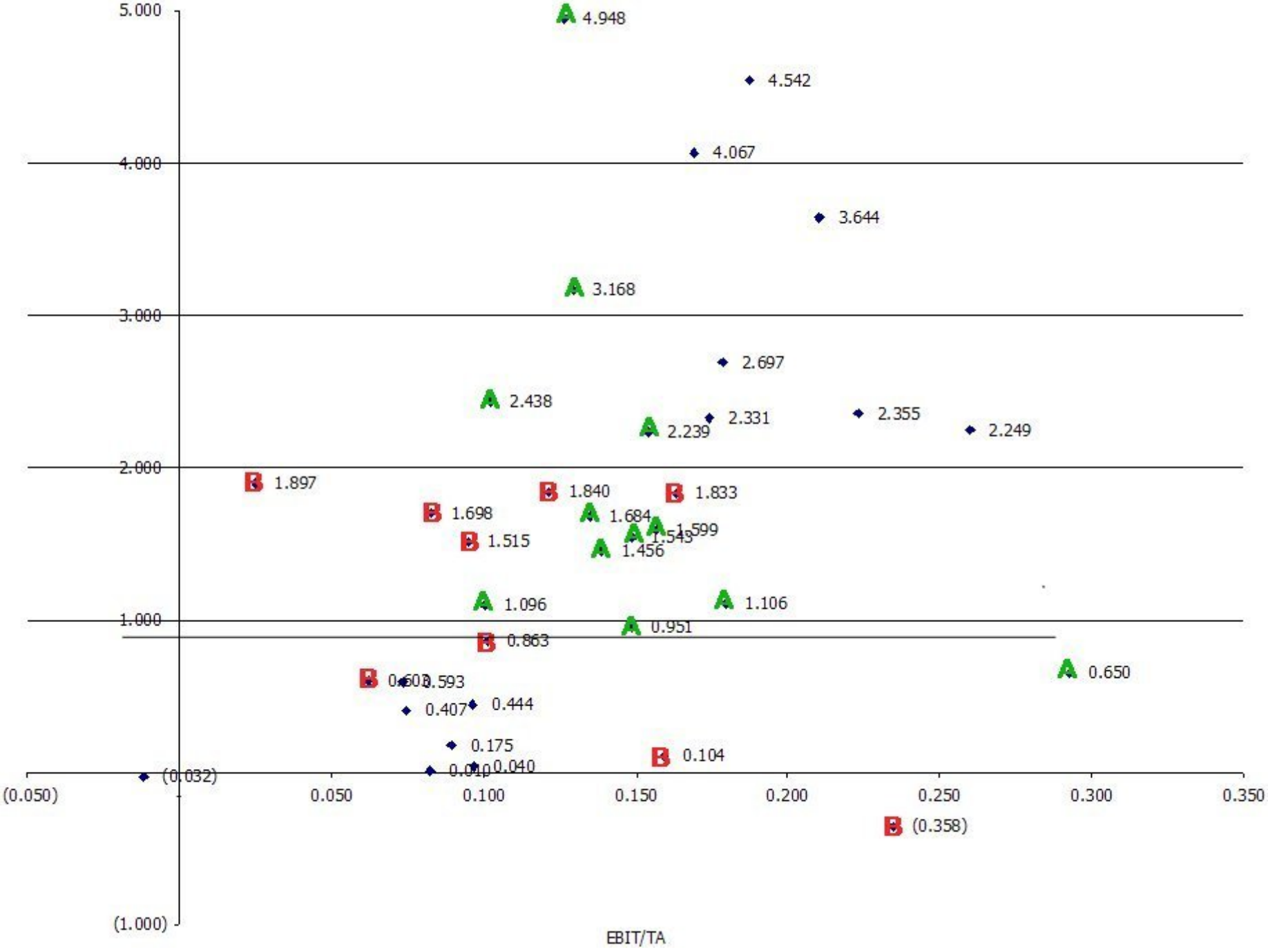
5.000
4.000
3.000
2.000
1.000
(1.000)
(0.050)
0.050
0.100
0.150
0.200
0.250
0.300
0.350
EBIT/TA
4.948
4.542
4.067
3.644
3.168
2.697
2.438
2.331
2.355
2.239
2.249
1.897
1.840
1.833
1.698
1.684
1.599
1.515
1.543
1.456
1.096
1.106
0.951
0.863
0.650
0.603
0.593
0.407
0.444
0.175
0.104
0.040
(0.032)
(0.358)

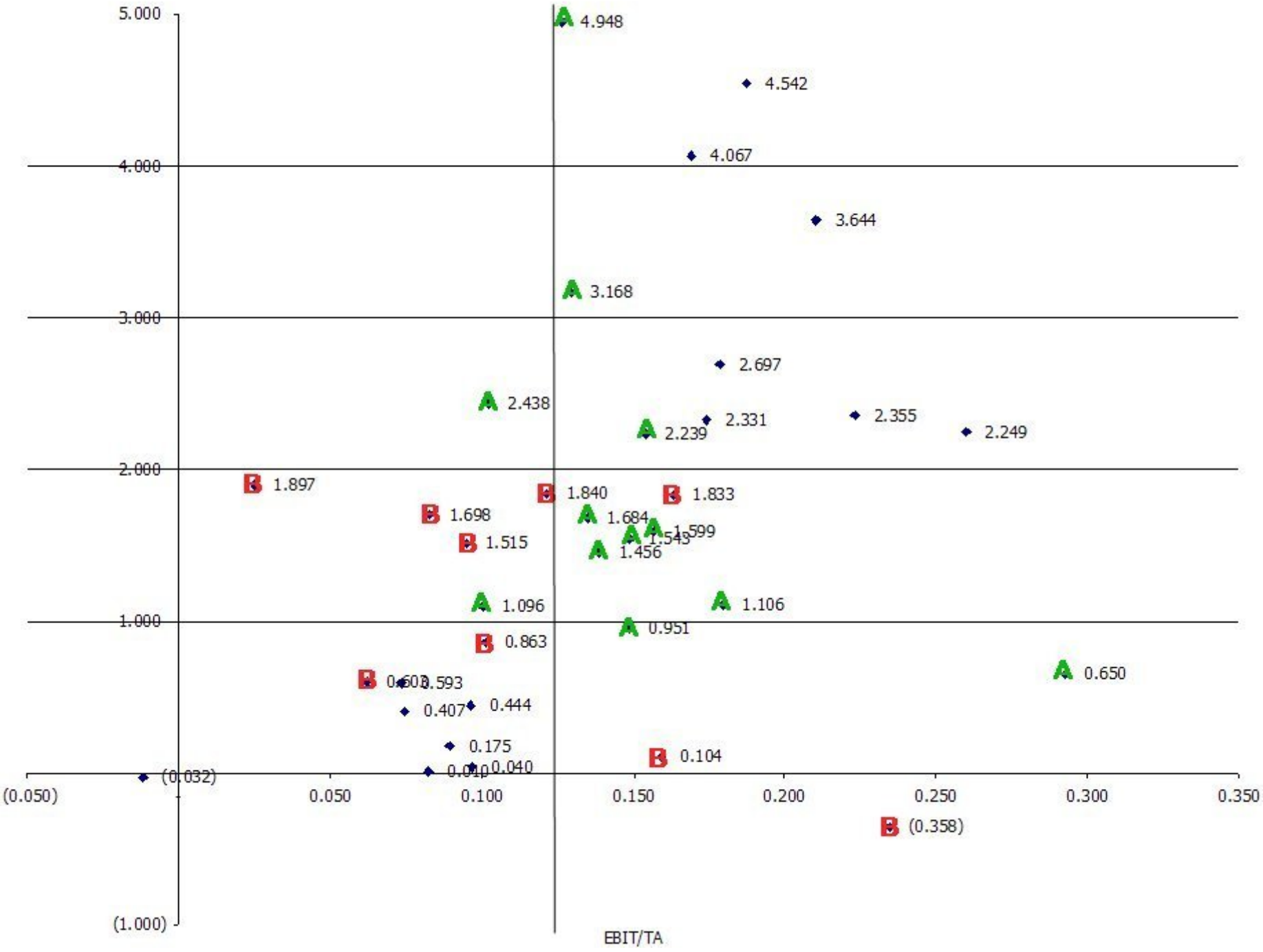
5.000
4.000
3.000
2.000
1.000
(1.000)
(0.050)
0.050
0.100
0.150
0.200
0.250
0.300
0.350
EBIT/TA
4.948
4.542
4.067
3.644
3.168
2.697
2.438
2.331
2.355
2.239
2.249
1.897
1.840
1.833
1.698
1.684
1.599
1.515
1.543
1.456
1.096
1.106
0.951
0.863
0.650
0.603
0.593
0.407
0.444
0.175
0.104
0.040
(0.032)
(0.358)

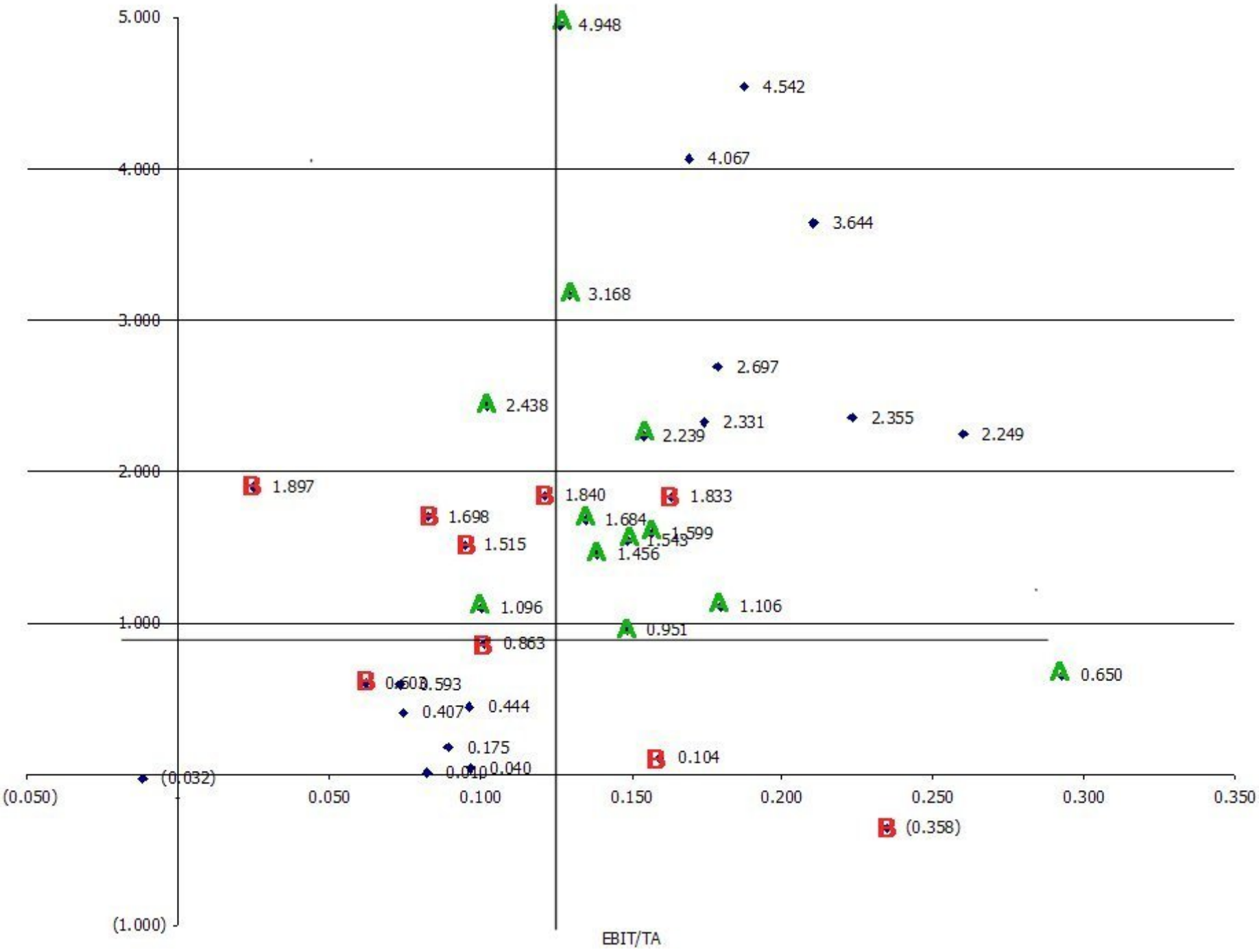
5.000
4.000
3.000
2.000
1.000
(1.000)
(0.050)
0.050
0.100
0.150
0.200
0.250
0.300
0.350
EBIT/TA
4.948
4.542
4.067
3.644
3.168
2.697
2.438
2.331
2.355
2.239
2.249
1.897
1.840
1.833
1.698
1.684
1.599
1.515
1.543
1.456
1.096
1.106
0.951
0.863
0.650
0.603
0.593
0.407
0.444
0.175
0.104
0.040
(0.032)
(0.358)

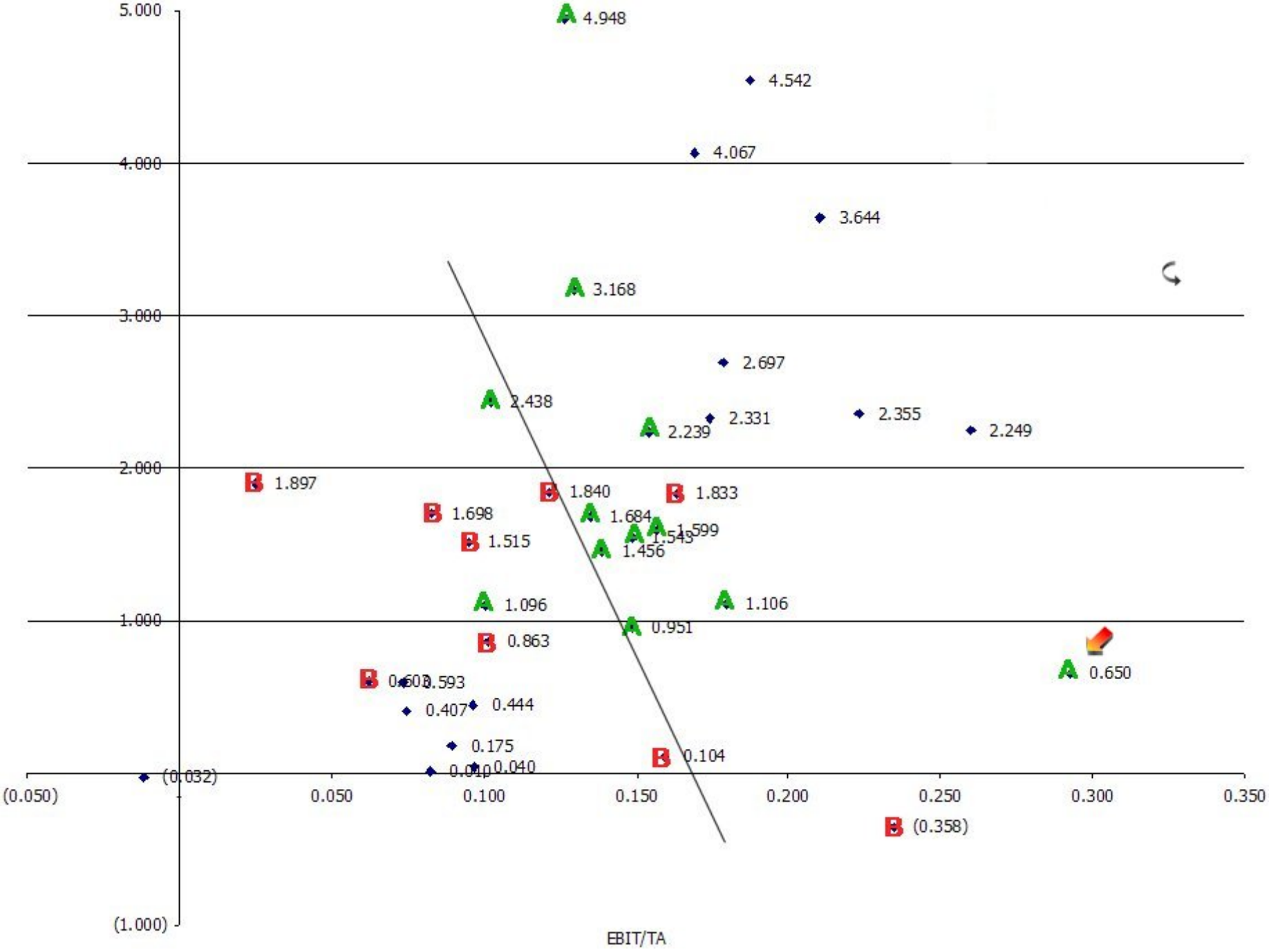
5.000
4.000
3.000
2.000
1.000
(1.000)
(0.050)
0.050
0.100
0.150
0.200
0.250
0.300
0.350
EBIT/TA
4.948
4.542
4.067
3.644
3.168
2.697
2.438
2.331
2.355
2.239
2.249
1.897
1.840
1.833
1.698
1.684
1.599
1.515
1.543
1.456
1.096
1.106
0.951
0.863
0.650
0.603
0.593
0.407
0.444
0.175
0.104
0.040
(0.032)
(0.358)